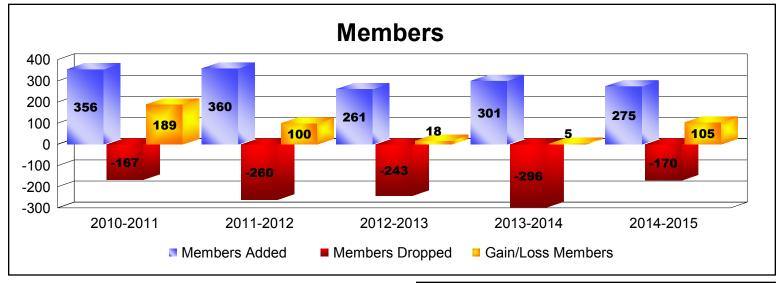
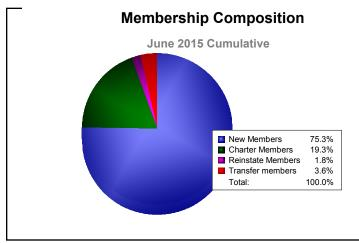
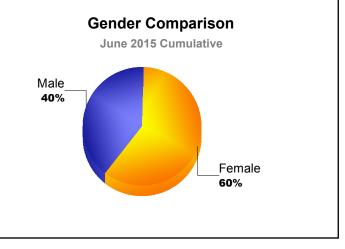
Year	New Clubs	Dropped Clubs	Gain/ Loss	New Members	Charter Members	Reinstate Members	Transfer Members	Total Member	Total Members	Gain/ Loss
			Clubs					Added	Dropped	Members
2010-2011	5	-1	4	153	162	34	7	356	-167	189
2011-2012	5	0	5	142	159	51	8	360	-260	100
2012-2013	4	-3	1	160	95	3	3	261	-243	18
2013-2014	4	-1	3	112	150	30	9	301	-296	5
2014-2015	2	-1	1	207	53	5	10	275	-170	105
Average	4	-1	3	155	124	25	7	311	-227	83
Clubs										
2010-2011)11	2011-2012 New Clubs		2012-20				2014-2015	







MBR0065